|Faculty and Staff Salary Report *

Run Date 12/12/2019 Report Name = rpt_Salary Detail Only by Position Page 1 of 42

	Page 1 01 42	
Position Title	Annual Salary **	
IT Support Specialist I	54,825	
Systems Engineer	75,452	
Academic Adviser	26,819	
Academic Adviser	46,887	
Academic Adviser	49,375	
Academic Adviser	48,122	
Academic Adviser	48,122	
Academic Adviser	46,887	
Academic Adviser	48,122	
Academic Adviser	46,887	
Academic Adviser	49,021	
Academic Adviser	48,122	
Academic Adviser	50,952	
Academic Adviser	47,330	
Academic Adviser	48,122	
Academic Adviser	46,402	
Academic Adviser	48,193	
Academic Adviser	46,000	
Academic Adviser	36,208	
Academic Adviser	46,887	
Academic Adviser	46,365	
Academic Adviser	46,887	
Academic Adviser	47,294	
Academic Adviser	46,887	
Academic Adviser	48,122	
Academic Adviser	48,122	
Academic Adviser	50,952	
Academic Adviser	27,800	
Academic Adviser	48,240	
Academic Adviser	46,116	
Academic Adviser	48,122	
Academic Adviser	48,277	
Academic Adviser	50,952	
Academic Adviser	48,122	
Academic Adviser	57,858	
Academic Adviser	48,122	
Academic Adviser	46,892	
Academic Adviser	48,240	
Academic Adviser	46,366	
Academic Adviser	49,032	
Academic Adviser	47,179	
Academic Adviser	46,000	

* Positions vacant for the entire year up to the date of this report are not included.

|Faculty and Staff Salary Report *

Position Title	Annual Salary **	
Academic Adviser & Events Coor	50,000	
Academic Advisor	47,928	
Academic Coach	53,763	
Academic HR Administrator	60,865	
Accountant	53,877	
Accountant	52,634	
Accounting Clerk III	43,267	
Accounting Clerk III	32,451	
Accounting Clerk III	41,758	
Accounting Clerk III	43,267	
Accounting Clerk III	43,267	
Accounting Clerk III	43,267	
Accounting Clerk III	41,297	
Accounting Clerk III	41,758	
Accounting Clerk III	41,758	
Accounting Clerk IV	45,812	
Accounting Clerk IV	48,659	
Accounting Clerk IV	45,812	
Accounting Clerk IV	45,812	
Accounting Clerk IV	45,812	
Accounting Clerk IV	40,072	
Accounting Clerk IV	45,911	
Accounting Clerk IV	46,737	
Accounting Clerk IV	45,812	
Accounting Clerk IV	44,208	
Accounts Payable Manager	80,611	
ACHIEVE Education Manager	56,292	
Adj Assoc Prof Arabic	72,230	
Adj Asst Prof Biological Sci	68,485	
Adj Asst Prof Biology	58,849	
Adj Asst Prof Write & Rhetoric	55,635	
Adj Instr Journalism	78,967	
Adj. Assoc. Prof. Education	57,388	
Adjunct Assoc Prof Physics	68,897	
Adjunct Associate Prof Chemist	61,561	
Adjunct Associate Prof. Physic	70,374	
Adjunct Asst Prof Anthropology	55,584	
Adjunct Asst Prof Chemistry	57,634	
Adjunct Asst Prof Phy Therapy	65,399	
Adjunct Clinical Coordinator	67,185	
Adjunct Instr Communication	50,445	
Adjunct Instr Nursing	75,201	

* Positions vacant for the entire year up to the date of this report are not included.

|Faculty and Staff Salary Report *

Position Title	Annual Salary **	
	-	
Adjunct Instr Nursing	68,000	
Adjunct Instr Nursing	78,794	
Adjunct Instr Nursing	76,947	
Adjunct Instr Nursing	71,745	
Adjunct Instr Nursing	75,763	
Adjunct Instr Nursing	70,641	
Adjunct Instr Nursing	81,033	
Adjunct Instr Nursing	75,013	
Adjunct Instr Nursing	69,689	
Adjunct Instr Philosophy	49,684	
Adjunct Instr Radiologic Tech	65,066	
Adjunct Instructor Journalism	61,504	
Adjunct Prof Statistics	71,102	
Admin Proj Coordinator	47,905	
Administrative Assistant	74,352	
Administrative Assistant	67,759	
Administrative Assistant	58,091	
Administrative Associate	98,309	
Administrative Lieutenant	83,120	
Administrative Project Coord	66,129	
Administrative Secretary	43,267	
Administrative Secretary	44,363	
Administrative Secretary	46,339	
Administrative Secretary	43,267	
Administrative Secretary	32,452	
Administrative Secretary	44,995	
Administrative Secretary	45,887	
Administrative Secretary	44,363	
Administrative Secretary	43,267	
Administrative Secretary	21,635	
Administrative Secretary	43,267	
Administrative Secretary	43,922	
Administrative Secretary	41,758	
Administrative Secretary	43,267	
Administrative Secretary	40,939	
Administrative Secretary	41,297	
Administrative Secretary	43,267	
Administrative Secretary	43,267	

* Positions vacant for the entire year up to the date of this report are not included.

Oakland University |Faculty and Staff Salary Report *

Run Date 12/12/2019 Report Name = rpt_Salary Detail Only by Position Page 4 of 42

and Staff Salary Report		Page 4 of 42	
Position Title		Annual Salary **	
А	dmissions Adviser	48,122	
А	dmissions Adviser	43,691	
А	dmissions Adviser	48,122	
А	dmissions Adviser	48,122	
А	dmissions Adviser	43,691	
А	dmissions Advisor	43,691	
A	lesee Endowed Prof Nursing	127,271	
A	nimal Research Facility Mgr	66,466	
A	pplication Database Admin	97,043	
А	quatic Coordinator	58,351	
А	chives Technician	46,663	
A	scension Prov. Endowed Prof	84,460	
А	ssc Men's/Women's Swim Coach	45,025	
А	ssessment Coordinator	59,864	
А	ssist Prof of WHP	65,000	
A	ssist Strength & Cond Coach	42,813	
А	ssistant Baseball Coach	37,000	
A	ssistant Coach Men's Soccer	45,702	
А	ssistant Dean	92,650	
А	ssistant Dean	88,018	
А	ssistant Dean	96,768	
А	ssistant Dean	88,018	
А	ssistant Dean	97,590	
A	ssistant Dean of Students	75,000	
А	ssistant Dean SON	88,018	
A	ssistant Dean,Graduate School	99,928	
A	ssistant Dean/Business Mgr	88,511	
A	ssistant Dir Annual Giving	62,424	
A	ssistant Director of Advising	74,543	
A	ssistant Facilities Director	41,192	
A	ssistant General Counsel	159,703	
А	ssistant Prof Chemistry	66,000	
А	ssistant Prof. English	57,000	
А	ssistant Prof. Japanese	57,000	
А	ssistant Prof. Nursing	75,000	
	ssistant Professor	63,000	
A	ssistant Professor of History	57,000	
	ssistant Professor of Nursing	79,500	
	ssistant Professor of Writing	58,236	
	ssistant Professor Physics	76,000	
	ssistant Registrar, Services	58,572	
	ssistant Softball Coach	40,800	

* Positions vacant for the entire year up to the date of this report are not included.

|Faculty and Staff Salary Report *

Run Date 12/12/2019 Report Name = rpt_Salary Detail Only by Position Page 5 of 42

u Diu	in Sulary Report	Page 5 of 42	
	Position Title	Annual Salary **	
	Asso Prof Mathematical Science	85,827	
	Assoc AD for Ath Dvlpmnt	86,648	
	Assoc Ath Dir for Stu Ath Exp	85,000	
	Assoc Dean - SMTD	122,000	
	Assoc Dean Arts & Sci	122,580	
	Assoc Dean Arts & Sciences	131,533	
	Assoc Dean Nursing	123,000	
	Assoc Dean of Stu/Dep IX Coord	81,630	
	Assoc Dean SBA	168,932	
	Assoc Dean Schl Engineering	163,667	
	Assoc Dean School Ed/Human Svc	128,076	
	Assoc Dean SON	123,000	
	Assoc Dir Capital Campaign	69,122	
	Assoc Dir Financial Aid	67,046	
	Assoc Dir. of Annual Giving	74,543	
	Assoc Men's Basketball Coach	124,766	
	Assoc Prof Accounting	148,058	
	Assoc Prof Accounting	144,403	
	Assoc Prof Accounting	149,044	
	Assoc Prof Accounting	68,790	
	Assoc Prof Accounting	69,736	
	Assoc Prof Anthropology	80,468	
	Assoc Prof Art	71,519	
	Assoc Prof Art	70,960	
	Assoc Prof Art	71,553	
	Assoc Prof Art	69,310	
	Assoc Prof Art History	70,469	
	Assoc Prof Biological Science	92,127	
	Assoc Prof Biological Science	96,142	
	Assoc Prof Biological Science	94,676	
	Assoc Prof Biological Science	93,982	
	Assoc Prof Biological Sciences	85,565	
	Assoc Prof Biological Sciences	81,859	
	Assoc Prof Biological Sciences	85,337	
	Assoc Prof Biological Sciences	84,800	
	Assoc Prof Biological Sciences	79,794	
	Assoc Prof Biological Sciences	82,827	
	Assoc Prof Biological Sciences	82,573	
	Assoc Prof Biological Sciences	82,108	
	Assoc Prof Biology	87,823	
	Assoc Prof Biomedical Sciences	93,800	
	Assoc Prof Biomedical Sciences	90,192	
		·	

* Positions vacant for the entire year up to the date of this report are not included.

|Faculty and Staff Salary Report *

Run Date 12/12/2019 Report Name = rpt_Salary Detail Only by Position Page 6 of 42

Position Title		Page 6 of 42	
		Annual Salary **	
	Assoc Prof Chemistry	85,844	
	Assoc Prof Chinese	74,031	
	Assoc Prof Communication	77,574	
	Assoc Prof Communication	86,831	
	Assoc Prof Communication	72,454	
	Assoc Prof Communication	71,839	
	Assoc Prof Communication	70,890	
	Assoc Prof Communication	80,272	
	Assoc Prof Communication	75,465	
	Assoc Prof Communication	77,004	
	Assoc Prof Communications	76,405	
	Assoc Prof Communications	81,213	
	Assoc Prof Dance	72,166	
	Assoc Prof Dance	80,185	
	Assoc Prof Dance	69,837	
	Assoc Prof Economics	127,019	
	Assoc Prof Economics	103,205	
	Assoc Prof Economics	99,673	
	Assoc Prof Education	74,541	
	Assoc Prof Education	75,444	
	Assoc Prof Education	81,298	
	Assoc Prof Education	40,733	
	Assoc Prof Education	37,465	
	Assoc Prof Education	81,720	
	Assoc Prof Education	78,929	
	Assoc Prof Education	82,156	
	Assoc Prof Education	83,406	
	Assoc Prof Education	82,340	
	Assoc Prof Education	74,914	
	Assoc Prof Education	86,357	
	Assoc Prof Education	93,272	
	Assoc Prof Education	80,695	
	Assoc Prof Education	74,879	
	Assoc Prof Education	80,852	
	Assoc Prof Education	77,154	
	Assoc Prof Education	94,948	
	Assoc Prof Education	78,767	
	Assoc Prof Education	79,265	
	Assoc Prof Education	39,690	
	Assoc Prof Education	81,568	
	Assoc Prof Education	80,446	
	Assoc Prof Education	95,149	

* Positions vacant for the entire year up to the date of this report are not included.

|Faculty and Staff Salary Report *

Run Date 12/12/2019 Report Name = rpt_Salary Detail Only by Position Page 7 of 42

I doutry and Starr Salary Report		Page 7 of 42	
Position Title	Annual Salary **		
Assoc Prof Education	77,947		
Assoc Prof Education	38,471		
Assoc Prof Education	81,812		
Assoc Prof Education	70,496		
Assoc Prof Education	75,991		
Assoc Prof Education	76,665		
Assoc Prof Education	78,069		
Assoc Prof Education	71,957		
Assoc Prof Education	77,811		
Assoc Prof Eng Biology	108,275		
Assoc Prof Engineering	103,934		
Assoc Prof Engineering	108,138		
Assoc Prof Engineering	99,627		
Assoc Prof Engineering	118,112		
Assoc Prof Engineering	98,664		
Assoc Prof Engineering	112,559		
Assoc Prof Engineering	95,448		
Assoc Prof Engineering	95,970		
Assoc Prof Engineering	102,714		
Assoc Prof Engineering	109,675		
Assoc Prof English	71,049		
Assoc Prof English	71,623		
Assoc Prof English	81,192		
Assoc Prof English	73,846		
Assoc Prof English	73,564		
Assoc Prof English	67,927		
Assoc Prof English	76,846		
Assoc Prof English	70,291		
Assoc Prof English	67,666		
Assoc Prof English	71,935		
Assoc Prof English	69,098		
Assoc Prof English	75,209		
Assoc Prof Exercise Science	ce 86,821		
Assoc Prof Finance	142,824		
Assoc Prof Finance	137,264		
Assoc Prof Finance	134,130		
Assoc Prof French	77,368		
Assoc Prof Health Science			
Assoc Prof Health Science			
Assoc Prof Health Science			
Assoc Prof History	75,797		
Assoc Prof History	95,610		
	55,010		

* Positions vacant for the entire year up to the date of this report are not included.

|Faculty and Staff Salary Report *

5 1	Page 8 01 42
Position Title	Annual Salary **
Assoc Prof History	70,711
Assoc Prof History	79,771
Assoc Prof History	82,098
Assoc Prof History	70,609
Assoc Prof History	75,650
Assoc Prof History	74,785
Assoc Prof History	73,353
Assoc Prof History	79,094
Assoc Prof Japanese	73,393
Assoc Prof Japanese	72,447
Assoc Prof Journalism	74,343
Assoc Prof Library	69,397
Assoc Prof Library	71,084
Assoc Prof Library	71,352
Assoc Prof Linguistics	73,164
Assoc Prof Linguistics	73,708
Assoc Prof Linguistics	76,026
Assoc Prof Management	120,829
Assoc Prof Management	131,630
Assoc Prof Management	135,061
Assoc Prof Management Info Sys	135,554
Assoc Prof Marketing	122,699
Assoc Prof Marketing	131,840
Assoc Prof Mathematical Sci	92,460
Assoc Prof Mathematical Scienc	85,531
Assoc Prof Mathematical Scienc	100,664
Assoc Prof Mathematics	85,276
Assoc Prof Mathematics	80,783
Assoc Prof Mathematics	80,656
Assoc Prof Mgt Info Sys	135,842
Assoc Prof Mgt Info Sys	143,927
Assoc Prof Mkt & Mgt	130,805
Assoc Prof Music	75,393
Assoc Prof Music	68,043
Assoc Prof Music	73,942
Assoc Prof Music	73,869
Assoc Prof Music	75,248
Assoc Prof Music	72,310
Assoc Prof Music	64,612
Assoc Prof Music	74,390
Assoc Prof Music Education	74,590 78,051
Assoc Prof Nursing	98,816

* Positions vacant for the entire year up to the date of this report are not included.

|Faculty and Staff Salary Report *

in surary report	Page 9 of 42		
Position Title	Annual Salary **		
Assoc Prof Nursing	96,701		
Assoc Prof Nursing	91,746		
Assoc Prof Nursing	83,881		
Assoc Prof Nursing	107,499		
Assoc Prof Nursing	89,090		
Assoc Prof Nursing	93,314		
Assoc Prof of Communication	85,950		
Assoc Prof of Engineering	85,445		
Assoc Prof of Exercise Science	83,723		
Assoc Prof of Nursing	89,090		
Assoc Prof of Sociology	76,320		
Assoc Prof Operations Mgt	127,201		
Assoc Prof Philosophy	75,162		
Assoc Prof Philosophy	80,702		
Assoc Prof Philosophy	86,102		
Assoc Prof Philosophy	70,640		
Assoc Prof Philosophy	75,481		
Assoc Prof Philosophy	79,072		
Assoc Prof Philosophy	74,549		
Assoc Prof Phys Therapy	101,218		
Assoc Prof Physical Therapy	83,232		
Assoc Prof Physical Therapy	80,880		
Assoc Prof Physical Therapy	76,836		
Assoc Prof Physical Therapy	82,733		
Assoc Prof Physical Therapy	90,481		
Assoc Prof Physics	92,037		
Assoc Prof Physics	85,161		
Assoc Prof Political Science	84,387		
Assoc Prof Political Science	74,889		
Assoc Prof Political Science	77,049		
Assoc Prof Political Science	75,073		
Assoc Prof Political Science	72,330		
Assoc Prof Political Science	70,974		
Assoc Prof Political Science	79,158		
Assoc Prof Political Science	76,271		
Assoc Prof Political Science	40,674		
Assoc Prof Psychology	76,586		
Assoc Prof Psychology	83,249		
Assoc Prof Psychology	77,479		
Assoc Prof Psychology	75,842		
Assoc Prof Psychology	77,994		
Assoc Prof Psychology	76,368		

* Positions vacant for the entire year up to the date of this report are not included.

|Faculty and Staff Salary Report *

Run Date 12/12/2019 Report Name = rpt_Salary Detail Only by Position Page 10 of 42

r wearly and starr salary report		Page 10 of 42	
	Position Title	Annual Salary **	
	Assoc Prof Psychology	76,261	
	Assoc Prof Psychology	81,139	
	Assoc Prof Psychology	76,873	
	Assoc Prof Public Admin	76,259	
	Assoc Prof Rhetoric	70,009	
	Assoc Prof Rhetoric	72,218	
	Assoc Prof Rhetoric	79,703	
	Assoc Prof Rhetoric	75,550	
	Assoc Prof Social Work	76,405	
	Assoc Prof Social Work	74,932	
	Assoc Prof Sociology	73,988	
	Assoc Prof Sociology	73,526	
	Assoc Prof Sociology	74,624	
	Assoc Prof Sociology	73,849	
	Assoc Prof Sociology	79,110	
	Assoc Prof Sociology	75,777	
	Assoc Prof Spanish	72,008	
	Assoc Prof Spanish	73,648	
	Assoc Prof Spanish	73,997	
	Assoc Prof Spanish	72,237	
	Assoc Prof Spanish	80,561	
	Assoc Prof Theatre	79,505	
	Assoc Prof Theatre	70,699	
	Assoc Prof Theatre	70,320	
	Assoc Prof Theatre	71,999	
	Assoc Prof Theatre	67,420	
	Assoc Prof Univ Library	69,086	
	Assoc Prof Univ Library	67,216	
	Assoc Prof University Library	83,388	
	Assoc Prof Writing	71,171	
	Assoc Registrar/Systems & Tech	81,720	
	Assoc Vice Pres for Research	205,030	
	Assoc VP for Enrollment Mgmt	175,000	
	Assoc VP for Facilities Mgmt	158,276	
	Assoc VP Univ Human Resources	165,511	
	Assoc. Director of Fin Aid	78,948	
	Assoc. Prof Accounting	149,786	
	Assoc. Prof Communication	70,326	
	Assoc. Prof Dance	66,776	
	Assoc. Prof Education	74,620	
	Assoc. Prof English	67,832	
	Assoc. Prof Entrepreneurship	126,798	

* Positions vacant for the entire year up to the date of this report are not included.

|Faculty and Staff Salary Report *

Run Date 12/12/2019 Report Name = rpt_Salary Detail Only by Position Page 11 of 42

 	Page 11 01 42	
Position Title	Annual Salary **	
Assoc. Prof Health Sciences	71,955	
Assoc. Prof History	69,038	
Assoc. Prof Physical Therapy	74,224	
Assoc. Prof Writing	67,562	
Assoc. Prof. Clinical Diag.	83,000	
Assoc. Prof. Education	75,098	
Assoc. Prof. English	68,609	
Assoc. VP Finance & Admin	159,209	
Associate AD Ext Operations	85,000	
Associate Athletic Trainer	53,550	
Associate Controller	109,581	
Associate Dean SHS	118,780	
Associate Dean Univ Library	109,892	
Associate Director	77,065	
Associate Director, Programs	76,598	
Associate Prof Chemistry	73,985	
Associate Prof English	67,666	
Associate Prof Health Sciences	72,561	
Associate Prof Health Sciences	83,098	
Associate Prof Sociology	69,935	
Associate Prof. Quantitative M	127,246	
Associate Professor Art	67,892	
Associate Professor of Nursing	99,668	
Associate Professor of Writing	67,666	
Associate Provost	147,954	
Associate Registrar	67,046	
Associate Registrar	66,911	
Associate Volleyball Coach	50,847	
Asst AD Facility & Event Mgt	65,000	
Asst AD for Business Operation	67,046	
Asst Ath Dir for Administratio	64,183	
Asst Athletic Dir-Compliance	61,474	
Asst Athletic Director for AT	71,505	
Asst Dir Aquatics & Facilities	60,384	
Asst Dir Budgets/Business Oper	59,831	
Asst Dir Enrollmnt Info&Analys	81,565	
Asst Dir of Advancement Events	62,924	
Asst Dir of Advancement Srvcs	66,911	
Asst Dir of Advising Services	63,290	
Asst Dir of Foundation Rels	59,743	
Asst Dir of Marketing	56,799	
Asst Dir of Res & Prospect Mgt	68,153	

* Positions vacant for the entire year up to the date of this report are not included.

|Faculty and Staff Salary Report *

Run Date 12/12/2019 Report Name = rpt_Salary Detail Only by Position Page 12 of 42

y y 1			1 age 12 01 42
Position	Title	Annual Salary **	
Asst Dir	of Undergraduate Adms	71,302	
Asst Dir	Orientation&NewStudnt	59,957	
Asst Dir,	Alum Engagement	70,531	
Asst Dir,	Alum Engagement	64,522	
Asst Dir,	Ldrshp and Engmnt	69,923	
Asst Dir	, Office of CMI	56,870	
Asst Dir,	Student Org Progs	48,384	
Asst Dire	ector for Advising	57,500	
Asst Dire	ector of Stewardship	66,813	
Asst Dire	ector Tutoring Center	59,743	
Asst Dir	ector, ISS	56,183	
Asst Eng	r Classroom Tech ∬	59,743	
Asst Ge	neral Counsel	143,352	
Asst Hea	d Womens Basketball	77,500	
Asst Me	ns Basketball Coach	77,638	
Asst Me	n's Basketball Coach	93,774	
Asst Me	n's Bsktbl Coach	122,140	
Asst Mg	r of Gift Accounting	54,948	
Asst Pro	duction/Facilities Mgr	48,122	
Asst Pro	f Accounting	143,317	
Asst Pro	f Anthropology	66,056	
Asst Pro	f Art History	67,829	
Asst Pro	f Art History	55,000	
Asst Pro	f Biological Sciences	71,385	
Asst Pro	f Biological Sciences	75,108	
Asst Pro	f Biological Sciences	73,707	
Asst Pro	f Biological Sciences	72,843	
Asst Pro	f Biological Sciences	74,210	
Asst Pro	f Chemistry	68,740	
Asst Pro	f Chemistry	67,621	
Asst Pro	f Chemistry	66,761	
Asst Pro	of Chemistry	67,948	
Asst Pro	f Chemistry	68,026	
Asst Pro	f Cinema Studies	58,710	
Asst Pro	f Communications	63,441	
Asst Pro	f Computer Engineering	93,099	
Asst Pro	f Creative Writing	59,431	
Asst Pro	f Criminal Justice	64,541	
Asst Pro	f Criminal Justice	66,117	
Asst Pro	f Criminal Justice	59,781	
Asst Pro	f Criminial Justice	65,894	
Asst Pro	f Economics	90,728	

* Positions vacant for the entire year up to the date of this report are not included.

|Faculty and Staff Salary Report *

Run Date 12/12/2019 Report Name = rpt_Salary Detail Only by Position Page 13 of 42

	Page 15 01 42	
Position Title	Annual Salary **	
Asst Prof Economics	93,845	
Asst Prof Economics	91,891	
Asst Prof Education	63,699	
Asst Prof Education	68,547	
Asst Prof Education	66,298	
Asst Prof Education	64,669	
Asst Prof Education	65,074	
Asst Prof Education	68,190	
Asst Prof Education	64,764	
Asst Prof Education	64,764	
Asst Prof Education	66,010	
Asst Prof Education	64,000	
Asst Prof Electromagnetics	85,000	
Asst Prof Engineering	91,914	
Asst Prof Engineering	89,435	
Asst Prof Engineering	82,541	
Asst Prof Engineering	90,239	
Asst Prof Engineering	93,707	
Asst Prof Engineering	91,448	
Asst Prof Engineering	95,539	
Asst Prof Engineering	89,812	
Asst Prof Engineering	89,812	
Asst Prof Engineering	92,578	
Asst Prof Engineering	86,870	
Asst Prof Engineering	85,476	
Asst Prof Engineering	85,476	
Asst Prof Engineering	84,826	
Asst Prof Engineering	86,870	
Asst Prof Engineering	93,600	
Asst Prof English	62,562	
Asst Prof English	58,222	
Asst Prof English	59,497	
Asst Prof English	59,295	
Asst Prof Exercise Science	66,886	
Asst Prof German	63,414	
Asst Prof German	57,680	
Asst Prof Graphic Design	57,697	
Asst Prof Health Sciences	65,969	
Asst Prof Health Sciences	66,924	
Asst Prof History	62,566	
Asst Prof History	62,476	
Asst Prof Journalism	60,510	

* Positions vacant for the entire year up to the date of this report are not included.

|Faculty and Staff Salary Report *

J 1	Page 12	+ 01 42
Position Title	Annual Salary **	
Asst Prof Library	65,910	
Asst Prof Management	107,583	
Asst Prof Management	121,143	
Asst Prof Management	110,657	
Asst Prof Management Info Sys	112,706	
Asst Prof Management Info Sys	131,566	
Asst Prof Mathematics	70,998	
Asst Prof Mechanical Eng	91,896	
Asst Prof Music	57,512	
Asst Prof Nursing	77,322	
Asst Prof Nursing	79,886	
Asst Prof Nursing	188,792	
Asst Prof Nursing	203,191	
Asst Prof Nursing	76,967	
Asst Prof Nursing	75,866	
Asst Prof Nursing	79,310	
Asst Prof Nursing	80,655	
Asst Prof Nursing	84,274	
Asst Prof Nursing	76,819	
Asst Prof of Chemistry	55,000	
Asst Prof of Chinese	59,270	
Asst Prof of Cinema Studies	57,000	
Asst Prof of Education	61,278	
Asst Prof of Education	62,792	
Asst Prof of Engineering	90,610	
Asst Prof of Engineering	90,610	
Asst Prof of French	59,295	
Asst Prof of Graphic Dsign	59,312	
Asst Prof of Management	111,341	
Asst Prof of Management	111,341	
Asst Prof of Marketing	117,660	
Asst Prof of Political Science	60,460	
Asst Prof of Political Science	60,460	
Asst Prof of Public Health	66,766	
Asst Prof of Social Work	62,596	
Asst Prof of Supply Chain Mgmt	121,945	
Asst Prof of WHP	66,766	
Asst Prof of WHP	66,847	
Asst Prof of Writing	56,650	
Asst Prof Oper Management	121,658	
Asst Prof Org Behavior	113,163	
Asst Prof Philosophy	66,440	

* Positions vacant for the entire year up to the date of this report are not included.

|Faculty and Staff Salary Report *

Run Date 12/12/2019 Report Name = rpt_Salary Detail Only by Position Page 15 of 42

with und suit suitry report		Page 15 of 42		
	Position Title	Annual Salary **		
	Asst Prof Physical Therapy	69,803		
	Asst Prof Physics	78,605		
	Asst Prof Physics	77,213		
	Asst Prof Power Systems	93,345		
	Asst Prof Psychology	65,138		
	Asst Prof Psychology	64,017		
	Asst Prof Public Relation	57,680		
	Asst Prof Social Work	65,253		
	Asst Prof Sociology	62,981		
	Asst Prof Spanish	60,578		
	Asst Prof Statistics	70,092		
	Asst Prof Studio Art	57,697		
	Asst Prof Theatre	58,783		
	Asst Prof Univ Library	62,840		
	Asst Prof Univ Library	59,226		
	Asst Prof Univ Library	55,000		
	Asst Prof University Library	58,213		
	Asst Prof Writing	63,824		
	Asst Professor Educ/Humn Svc	62,000		
	Asst Professor Graphic Design	57,000		
	Asst Professor Health Sciences	64,700		
	Asst Professor Health Sciences	64,793		
	Asst Reg Degree Audit & Curric	59,831		
	Asst VP for Philanthropy	139,482		
	Asst VP, Budget & Fin Plng	128,171		
	Asst Women's Basketball Coach	52,474		
	Asst Women's Basketball Coach	55,000		
	Asst. General Counsel	140,335		
	Asst. Mgr., Student Bus. Svcs.	74,503		
	Asst. Mgr., Student Bus. Svcs.	74,503		
	Asst. Prof Education	64,000		
	Asst. Prof Mechanical Eng	87,000		
	Asst. Prof Exercise Science	72,000		
	Asst. Prof. Statistics	70,000		
	Asst. Prof. Envir. Health Saf.	65,000		
	Asst. Prof. Inter. Heal. Sci.	66,500		
	Asst. Prof. Mathematics	70,000		
	Asst. Prof. of Economics	88,000		
	Asst. Professor Threatre	60,000		
	Asst. VP and Controller	143,064		
	Asst. Women's Soccer Coach	42,480		
	Athletic Academic Adviser	52,249		

* Positions vacant for the entire year up to the date of this report are not included.

Oakland University |Faculty and Staff Salary Report *

Run Date 12/12/2019 Report Name = rpt_Salary Detail Only by Position Page 16 of 42

	r age 10 01 42
Position Title	Annual Salary **
 Athletic Trainer	42,800
Athletic Trainer	42,772
Athletic Trainer	42,772
Athletics Director	242,096
Audio Visual Sys Engineer	80,349
AutoCAD/Technical Support	36,474
AVP Academic Human Resources	136,753
AVP Gov't/Comm Relations	133,391
AVP Princ Gift & Camp St	118,622
AVP, Academic Affairs	140,650
Bldg/Automation Controls Spec	72,554
BRSF Coordinator	56,931
Budget Manager	74,543
Bus Mgr/Financial Analyst	52,634
Bus Mgr/Financial Analyst	60,086
Bus. Mgr. & Grant Officer	71,833
Business & Financial Analyst	48,493
Business Manager	90,101
Business Mgr/Financial Analyst	62,557
Business Mgr/Financial Analyst	53,766
Buyer	47,727
Buyer	51,653
Buyer	52,764
Buyer	56,160
Buyer	52,764
C.O.R.E Program Coordinator	48,122
Campus-Comm Engagement Coord	60,000
Career Consultant	49,021
Career Consultant	57,858
Career Consultant	50,952
Career Consultant	57,858
Career Consultant SECS	48,122
CFRO/SBA	83,226
Chief Information Officer	178,483
Chief of Police	122,256
Chief Strategy Officer	155,776
Clerk III	40,020
Client Sprt Admin & Strategist	92,461
Clinical Placement Coordinator	47,294
Co-Head Baseball Coach	53,138
Communications Coordinator	54,579
Communications Coordinator	59,743

* Positions vacant for the entire year up to the date of this report are not included.

Oakland University |Faculty and Staff Salary Report *

Run Date 12/12/2019 Report Name = rpt_Salary Detail Only by Position Page 17 of 42

Position Title	Annual Salary **
Compliance Coordinator	39,236
Computer Facilities Adminstr	80,349
Computer Technologist	70,321
Computing Resource Technician	48,887
Cood. Fitness Programs & Srvs	49,032
Coor of Athletic Communication	36,468
Coor of Athletic Communication	36,468
Coor of Outreach and Dvlpmnt	48,241
Coor Veterans Support Services	53,687
Coor/Stu Srvs,Ldrshp,& Engmt	54,787
Coord Comm Srvcs Partnership	69,809
Coord- Disability Support Svcs	48,277
Coord Educational Resource Lab	70,531
Coord Facility Operations	48,735
Coord Game Day Exp/Fan Engagmt	43,205
Coord of Grad Prog Recruitment	74,887
Coord of Membership Info Svcs	48,735
Coord Retention & Grad Service	59,957
Coord Schl & Field Services	66,813
Coord, Intramurals/Club Sports	47,300
Coord, Wellness & Ed Outreach	48,277
Coord., Graduate Bus. Programs	83,103
Coord., Orientation/New Stu Pro	48,193
Coord/Leadership&ServLrng Prog	47,330
Coord-Gender & Sexuality Ctr	50,798
Coord-Grad & Community Relatio	51,350
Coordinator International Ed.	51,030
Coordinator Personnel Records	48,711
Coordinator Personnel Records	49,316
Coordinator Pre-Prof Advising	58,452
Coordinator, Tkt Sales & Oper	40,860
Coordinator, External Relations	39,216
Coordinator-Field & Stdnt Supt	55,556
CoordSchool & Field Services	62,000
Corp & Foundation Rels Officer	75,452
Corp and Fndtn Relatn Officer	83,104
Costume Shop Supervisor	48,122
Creative Director	80,349
CRM Specialist - Admissions	53,877
CRNA Program Coordinator	34,564
Curator Visual Resources	39,983
Curriculum Srvs Coordinator	48,122

* Positions vacant for the entire year up to the date of this report are not included.

|Faculty and Staff Salary Report *

Run Date 12/12/2019 Report Name = rpt_Salary Detail Only by Position Page 18 of 42

Position TileShamad ShamadCustodan Fracilitis27,019Custodan Fracilitis27,019Custodan Fracilitis27,019Custodan Fracilitis26,478Custodan Fracilitis27,019Custodan Fracilitis27,019<		Page 18 01 42	
Custodian FFacilities27,019Custodian FFacilities27	Position Title		
Custodian IFacilities27,019Custodian IFacilities26,478Custodian IFacilities27,019Custodian IFacilities26,478Custodian IFacilities27,019Custodian IFacilities27,019Custodian IFacilities27,019Custodian IFacilities27,019Custodian IFacilities27,019Custodian IFacilities27,019Custodian IFacilities27,019Custodian IFacilities27	Custodian I/Facilities	27,019	
Custodian l'Facilités27,019Custodian l'Facilités27	Custodian I/Facilities	27,019	
Custodian IFacilities26,478Custodian IFacilities27,019Custodian IFacilities27	Custodian I/Facilities	27,019	
Custodian IFacilities 27,019 Custodian IFacilities 2,019 <tr< td=""><td>Custodian I/Facilities</td><td>27,019</td></tr<>	Custodian I/Facilities	27,019	
Custodian I/Facilities 27,019 Custodian I/Facilities 27	Custodian I/Facilities	26,478	
Custodian IFacilities 27,019 Custodian IFacilities 2,019 <tr< td=""><td>Custodian I/Facilities</td><td>27,019</td></tr<>	Custodian I/Facilities	27,019	
Custodian I/Facilities 27,019 Custodian I/Facilities 27	Custodian I/Facilities	27,019	
Custodian I/Facilities 27,019 Custodian I/Facilities 26,478 Custodian I/Facilities 26,478 Custodian I/Facilities 27,019 Custodian I/Facilities 27,019 Custodian I/Facilities 26,478 Custodian I/Facilities 27	Custodian I/Facilities	27,019	
Custodian I/Facilities 27,019 Custodian I/Facilities 27	Custodian I/Facilities	27,019	
Custodian I/Facilities 27,019 Custodian I/Facilities 26,478 Custodian I/Facilities 27,019 Custodian I/Facilities 27	Custodian I/Facilities	27,019	
Custodian I/Facilities 27,019 Custodian I/Facilities 26,478 Custodian I/Facilities 27,019 Custodian I/Facilities 25,958 Custodian I/Facilities 25	Custodian I/Facilities	27,019	
Custodian I/Facilities 27.019 Custodian I/Facilities 26.478 Custodian I/Facilities 27.019 Custodian I/Facilities 27.019 Custodian I/Facilities 27.019 Custodian I/Facilities 26.478 Custodian I/Facilities 27.019 Custodian I/Facilities 27.019 Custodian I/Facilities 27.019 Custodian I/Facilities 25.958 Custodian I/Facilities 25.958 Custodian I/Facilities 26	Custodian I/Facilities	27,019	
Custodian I/Facilities 27,019 Custodian I/Facilities 26,478 Custodian I/Facilities 26,478 Custodian I/Facilities 27,019 Custodian I/Facilities	Custodian I/Facilities	27,019	
Custodian I/Facilities 27,019 Custodian I/Facilities 26,478 Custodian I/Facilities 25,958 Custodian I/Facilities 27,019 Custodian I/Facilities	Custodian I/Facilities	27,019	
Custodian I/Facilities 27,019 Custodian I/Facilities 26,478 Custodian I/Facilities 26,478 Custodian I/Facilities 27,019 Custodian I/Facilities 27,019 Custodian I/Facilities 26,478 Custodian I/Facilities 27,019 Custodian I/Facilities 26,478 Custodian I/Facilities 27,019 Custodian I/Facilities 25,958 Custodian I/Facilities 27	Custodian I/Facilities	27,019	
Custodian I/Facilities27,019Custodian I/Facilities26,478Custodian I/Facilities27,019Custodian I/Facilities27,019Custodian I/Facilities27,019Custodian I/Facilities27,019Custodian I/Facilities27,019Custodian I/Facilities27,019Custodian I/Facilities27,019Custodian I/Facilities27,019Custodian I/Facilities25,958Custodian I/Facilities25,958Custodian I/Facilities27,019Custodian I/Facilities27,019Custodian I/Facilities27,019Custodian I/Facilities27,019Custodian I/Facilities27,019Custodian I/Facilities27,019Custodian I/Facilities27,019Custodian I/Facilities26,478Custodian I/Facilities26,478Custodian I/Facilities26,478Custodian I/Facilities26,478Custodian I/Facilities26,478Custodian I/Facilities26,478Custodian I/Facilities26,478Custodian I/Facilities26,478 <tr< td=""><td>Custodian I/Facilities</td><td>27,019</td></tr<>	Custodian I/Facilities	27,019	
Custodian I/Facilities27,019Custodian I/Facilities27,019Custodian I/Facilities27,019Custodian I/Facilities27,019Custodian I/Facilities27,019Custodian I/Facilities27,019Custodian I/Facilities27,019Custodian I/Facilities26,478Custodian I/Facilities27,019Custodian I/Facilities26,478Custodian I/Facilities27,019Custodian I/Facilities27,019Custodian I/Facilities27,019Custodian I/Facilities27,019Custodian I/Facilities27,019Custodian I/Facilities27,019Custodian I/Facilities27,019Custodian I/Facilities25,958Custodian I/Facilities25,958Custodian I/Facilities27,019Custodian I/Facilities27,019Custodian I/Facilities27,019Custodian I/Facilities26,478Custodian I/Facilities26,478Custodian I/Facilities27,019Custodian I/Facilities26,478Custodian I/Facilities27,019Custodian I/Facilities27,019Custodian I/Facilities26,478Custodian I/Facilities27,019Custodian I/Facilities26,478Custodian I/Facilities26,478Custodian I/Facilities26,478Custodian I/Facilities26,478Custodian I/Facilities3,488Custodian III/Facilities3,488Custodian III/Facilities3,488 <t< td=""><td>Custodian I/Facilities</td><td>27,019</td></t<>	Custodian I/Facilities	27,019	
Custodian I/Facilities 27,019 Custodian I/Facilities 26,478 Custodian I/Facilities 27,019 Custodian I/Facilities 25,958 Custodian I/Facilities 27,019 Custodian I/Facilities 27,019 Custodian I/Facilities 27,019 Custodian I/Facilities 27,019 Custodian I/Facilities 26,478 Custodian I/Facilities	Custodian I/Facilities	27,019	
Custodian I/Facilities 27,019 Custodian I/Facilities 26,478 Custodian I/Facilities 27,019 Custodian I/Facilities 25,958 Custodian I/Facilities 25,958 Custodian I/Facilities 27,019 Custodian I/Facilities 27,019 Custodian I/Facilities 27,019 Custodian I/Facilities 27,019 Custodian I/Facilities 26,478 Custodian I/Facilities 26,478 Custodian I/Facilities 26,478 Custodian II/Facilities 3	Custodian I/Facilities	27,019	
Custodian I/Facilities 27,019 Custodian I/Facilities 27,019 Custodian I/Facilities 27,019 Custodian I/Facilities 27,019 Custodian I/Facilities 26,478 Custodian I/Facilities 26,478 Custodian I/Facilities 27,019 Custodian I/Facilities 25,958 Custodian I/Facilities 26,478 Custodian I/Facilities 26,478 Custodian I/Facilities 26,478 Custodian I/Facilities 26,478 Custodian I/Facilities 27,019 Custodian I/Facilities 27,019 Custodian I/Facilities 26,478 Custodian I/Facilities 26,478 Custodian I/Facilities 26,478 Custodian I/Facilities 33	Custodian I/Facilities	27,019	
Custodian I/Facilities 27,019 Custodian I/Facilities 27,019 Custodian I/Facilities 27,019 Custodian I/Facilities 27,019 Custodian I/Facilities 26,478 Custodian I/Facilities 26,478 Custodian I/Facilities 27,019 Custodian I/Facilities 26,478 Custodian I/Facilities 27,019 Custodian I/Facilities 27,019 Custodian I/Facilities 25,958 Custodian I/Facilities 26,478 Custodian I/Facilities 26,478 Custodian I/Facilities 27,019 Custodian I/Facilities 27,019 Custodian I/Facilities 27,019 Custodian I/Facilities 26,478 Custodian I/Facilities 26,478 Custodian I/Facilities 26,478 Custodian II/Facilities 3	Custodian I/Facilities	27,019	
Custodian I/Facilities 27,019 Custodian I/Facilities 27,019 Custodian I/Facilities 27,019 Custodian I/Facilities 26,478 Custodian I/Facilities 26,478 Custodian I/Facilities 27,019 Custodian I/Facilities 25,958 Custodian I/Facilities 25,958 Custodian I/Facilities 27,019 Custodian I/Facilities 26,478 Custodian I/Facilities 26,478 Custodian I/Facilities 26,478 Custodian II/Facilities 3	Custodian I/Facilities	27,019	
Custodian I/Facilities 27,019 Custodian I/Facilities 27,019 Custodian I/Facilities 26,478 Custodian I/Facilities 26,478 Custodian I/Facilities 27,019 Custodian I/Facilities 26,478 Custodian I/Facilities 27,019 Custodian I/Facilities 27,019 Custodian I/Facilities 27,019 Custodian I/Facilities 27,019 Custodian I/Facilities 25,958 Custodian I/Facilities 26,478 Custodian I/Facilities 27,019 Custodian I/Facilities 27,019 Custodian I/Facilities 26,478 Custodian I/Facilities 27,019 Custodian I/Facilities 26,478 Custodian I/Facilities 26,478 Custodian I/Facilities 26,478 Custodian I/Facilities 3,488 Custodian II/Facilities 3,488	Custodian I/Facilities	27,019	
Custodian I/Facilities 27,019 Custodian I/Facilities 26,478 Custodian I/Facilities 26,478 Custodian I/Facilities 27,019 Custodian I/Facilities 27,019 Custodian I/Facilities 27,019 Custodian I/Facilities 26,478 Custodian I/Facilities 27,019 Custodian I/Facilities 26,478 Custodian I/Facilities 26,478 Custodian I/Facilities 27,019 Custodian I/Facilities 26,478 Custodian I/Facilities 3,488 Custodian II/Facilities 3,488	Custodian I/Facilities	27,019	
Custodian I/Facilities 26,478 Custodian I/Facilities 26,478 Custodian I/Facilities 27,019 Custodian I/Facilities 27,019 Custodian I/Facilities 26,478 Custodian I/Facilities 26,478 Custodian I/Facilities 27,019 Custodian I/Facilities 27,019 Custodian I/Facilities 25,958 Custodian I/Facilities 26,478 Custodian I/Facilities 26,478 Custodian I/Facilities 27,019 Custodian I/Facilities 27,019 Custodian I/Facilities 27,019 Custodian I/Facilities 27,019 Custodian I/Facilities 26,478 Custodian I/Facilities 26,478 Custodian I/Facilities 33,488	Custodian I/Facilities	27,019	
Custodian I/Facilities26,478Custodian I/Facilities27,019Custodian I/Facilities27,019Custodian I/Facilities26,478Custodian I/Facilities27,019Custodian I/Facilities27,019Custodian I/Facilities27,019Custodian I/Facilities27,019Custodian I/Facilities26,478Custodian I/Facilities26,478Custodian I/Facilities26,478Custodian I/Facilities27,019Custodian I/Facilities27,019Custodian I/Facilities26,478Custodian I/Facilities26,478Custodian I/Facilities26,478Custodian I/Facilities3,488Custodian III/Facilities3,488	Custodian I/Facilities	27,019	
Custodian I/Facilities27,019Custodian I/Facilities27,019Custodian I/Facilities27,019Custodian I/Facilities26,478Custodian I/Facilities27,019Custodian I/Facilities27,019Custodian I/Facilities25,958Custodian I/Facilities26,478Custodian I/Facilities26,478Custodian I/Facilities27,019Custodian I/Facilities27,019Custodian I/Facilities27,019Custodian I/Facilities27,019Custodian I/Facilities26,478Custodian I/Facilities26,478Custodian I/Facilities26,478Custodian I/Facilities33,488Custodian II/Facilities33,488	Custodian I/Facilities	26,478	
Custodian I/Facilities27,019Custodian I/Facilities26,478Custodian I/Facilities26,478Custodian I/Facilities27,019Custodian I/Facilities25,958Custodian I/Facilities26,478Custodian I/Facilities27,019Custodian I/Facilities27,019Custodian I/Facilities26,478Custodian I/Facilities27,019Custodian I/Facilities26,478Custodian I/Facilities26,478Custodian I/Facilities26,478Custodian I/Facilities26,478Custodian I/Facilities33,488Custodian III/Facilities33,488	Custodian I/Facilities	26,478	
Custodian I/Facilities27,019Custodian I/Facilities26,478Custodian I/Facilities27,019Custodian I/Facilities27,019Custodian I/Facilities25,958Custodian I/Facilities26,478Custodian I/Facilities27,019Custodian I/Facilities27,019Custodian I/Facilities27,019Custodian I/Facilities26,478Custodian I/Facilities26,478Custodian I/Facilities33,488Custodian III/Facilities33,488	Custodian I/Facilities	27,019	
Custodian I/Facilities26,478Custodian I/Facilities27,019Custodian I/Facilities27,019Custodian I/Facilities25,958Custodian I/Facilities26,478Custodian I/Facilities27,019Custodian I/Facilities27,019Custodian I/Facilities26,478Custodian I/Facilities26,478Custodian I/Facilities26,478Custodian I/Facilities33,488Custodian III/Facilities33,488	Custodian I/Facilities	27,019	
Custodian I/Facilities27,019Custodian I/Facilities27,019Custodian I/Facilities25,958Custodian I/Facilities26,478Custodian I/Facilities27,019Custodian I/Facilities26,478Custodian I/Facilities26,478Custodian II/Facilities33,488Custodian III/Facilities33,488	Custodian I/Facilities	27,019	
Custodian I/Facilities27,019Custodian I/Facilities25,958Custodian I/Facilities26,478Custodian I/Facilities27,019Custodian I/Facilities27,019Custodian I/Facilities26,478Custodian II/Facilities33,488Custodian III/Facilities33,488	Custodian I/Facilities	26,478	
Custodian I/Facilities25,958Custodian I/Facilities26,478Custodian I/Facilities27,019Custodian I/Facilities27,019Custodian I/Facilities26,478Custodian III/Facilities33,488Custodian III/Facilities33,488	Custodian I/Facilities	27,019	
Custodian I/Facilities26,478Custodian I/Facilities27,019Custodian I/Facilities27,019Custodian I/Facilities26,478Custodian III/Facilities33,488Custodian III/Facilities33,488	Custodian I/Facilities	27,019	
Custodian I/Facilities27,019Custodian I/Facilities27,019Custodian I/Facilities26,478Custodian III/Facilities33,488Custodian III/Facilities33,488	Custodian I/Facilities	25,958	
Custodian I/Facilities27,019Custodian I/Facilities26,478Custodian III/Facilities33,488Custodian III/Facilities33,488	Custodian I/Facilities	26,478	
Custodian I/Facilities26,478Custodian III/Facilities33,488Custodian III/Facilities33,488	Custodian I/Facilities		
Custodian III/Facilities33,488Custodian III/Facilities33,488	Custodian I/Facilities	27,019	
Custodian III/Facilities33,488Custodian III/Facilities33,488	Custodian I/Facilities		
Custodian III/Facilities 33,488	Custodian III/Facilities		
	Custodian III/Facilities		
	Custodian III/Facilities	33,488	

* Positions vacant for the entire year up to the date of this report are not included.

|Faculty and Staff Salary Report *

		Page 19 of 42		
	Position Title	Annual Salary **		
	Custodian III/Facilities	33,488		
	Custodian III/Facilities	33,488		
	Custodian III/Facilities	33,488		
	Custodian III/Facilities	33,488		
	Custodian III/Facilities	33,488		
	Custodian III/Facilities	33,488		
	Custodian III/Grnds/Facilities	33,488		
	Cybersecurity Engineer	66,272		
	Data Analyst	52,097		
	Data Analyst	48,753		
	Data Management Technician	54,431		
	Dean College of Arts & Science	209,305		
	Dean Honors College	162,194		
	Dean of Students	112,365		
	Dean SBA	303,881		
	Dean Schl Health Sciences	180,671		
	Dean School Ed & Human Svcs	179,705		
	Dean School Of Engineering	270,000		
	Dean School of Nursing	185,711		
	Dean Univ Library	153,203		
	Dept Chair Acct & Fin	23,159		
	Dept Chair Acct & Fin	25,237		
	Dept Chair Art/Art History	14,577		
	Dept Chair Bio Sciences	14,997		
	Dept Chair Chemistry	15,268		
	Dept Chair Clinical Diagns Sci	13,594		
	Dept Chair Clinical Diagns Sci	15,528		
	Dept Chair Counseling	11,301		
	Dept Chair CSE	21,323		
	Dept Chair Dance	9,735		
	Dept Chair Dance	10,703		
	Dept Chair Dec & Info	27,411		
	Dept Chair DOL	14,533		
	Dept Chair Economics	18,994		
	Dept Chair Elec & Sys	22,519		
	Dept Chair English	12,750		
	Dept Chair History	10,905		
	Dept Chair Human Dev	12,023		
	Dept Chair Human Mvmt Sci	16,835		
	Dept Chair Indust. & Sys Engr	19,661		
	Dept Chair Interdispl Hlth Sci	12,387		
	Dept Chair Linguistics	10,601		

* Positions vacant for the entire year up to the date of this report are not included.

Run Date 12/12/2019 Report Name = rpt_Salary Detail Only by Position Page 20 of 42

Position Title	Annual Salary **	
Dept Chair Linguistics	12,253	
Dept Chair Math Sci	16,899	
Dept Chair Math Sci	15,313	
Dept Chair Mech Engin	20,368	
Dept Chair Mgt/Mkt	25,470	
Dept Chair Modern Languages	13,401	
Dept Chair Music	14,095	
Dept Chair Philosophy	11,650	
Dept Chair Physics	15,301	
Dept Chair Pol Science	13,628	
Dept Chair Psychology	16,913	
Dept Chair Public Envirn Well	13,457	
Dept Chair Read/Lang/Comp Lit	13,691	
Dept Chair Rhet/Comm/Journal	979	
Dept Chair Rhet/Comm/Journal	13,371	
Dept Chair Soc/Anthro	16,814	
Dept Chair Theatre	10,511	
Dept Chair Writing	14,385	
Dept. Chair TDES	14,486	
Developer Analyst	59,743	
Developer Analyst	67,697	
Developer Analyst	67,697	
Development Assoc	57,517	
Development Associate - SEHS	55,264	
Digital Strategy Manager	59,393	
Digital Strategy Manager	59,743	
Dir Corp and Fndtn Relations	132,795	
Dir Disability Support Svcs	78,145	
Dir Div, Equity, Inc; Title IX	112,365	
Dir Eye Research Inst	136,838	
Dir Institutional Research	115,021	
Dir Mrkt'g, Web, Digital Srvcs	87,726	
Dir of Accred and Reporting	59,959	
Dir of Accreditation and CI	103,151	
Dir of Comm & Mrktng, SBA	66,153	
Dir of Compensation & Benefits	112,973	
Dir of Computing Resources	109,024	
Dir of Enrollment & Comm Engag	66,813	
Dir of Field & Student Sup	74,802	
Dir of Field & Student Support	74,802	
Dir of Field Placement	33,136	
Dir of International Students	80,844	

* Positions vacant for the entire year up to the date of this report are not included.

Run Date 12/12/2019 Report Name = rpt_Salary Detail Only by Position Page 21 of 42

 Position Title	Annual Salary **	
Dir of Labor/Employee Relation	122,619	
Dir of Ldrsp Dev Activities	88,871	
Dir of Outreach, OU Ctr Autism	59,959	
Dir of Philanthropy, SHS/PG	92,712	
Dir of Police Support Services	81,368	
Dir of Production Services	69,813	
Dir of School & Field Services	88,172	
Dir of Student Business Svcs	112,464	
Dir of Video Content Srvcs	48,753	
Dir Presidential Communication	107,258	
Dir Teacher Educ Advising Srvs	78,948	
Dir Univ Scvs/Property Mgmt	88,018	
Dir, Employer Relations SBA	76,520	
Dir, OU Help Desk	89,607	
Dir, UCM Oper and Brand Initia	67,337	
Dir. Men's Basketball Oper.	55,663	
Dir. of Capital Plng & Design	116,337	
Dir. of Nursing Laboratories	67,000	
Dir. of Program Development	62,318	
Dir. Women's Basketball Oper.	49,255	
Dir. Women's Basketball Oper.	42,000	
Dir., Employer Relations-SECS	83,103	
Director Annual Giving Program	92,712	
Director Campus Recreation	112,190	
Director Career Services	78,948	
Director E-Learning & IT Inst	103,376	
Director Financial Aid	116,601	
Director for Student Success	77,888	
Director ID Card Operations	72,326	
Director Internal Audit	140,869	
Director IT Services Alliance	91,413	
Director Network Communication	110,076	
Director of Admissions	114,950	
Director of Advancement Srvcs	94,047	
Director of Advising	83,103	
Director of Advising - Nursing	74,543	
Director of Advising Services	83,103	
Director of Advising Services	79,910	
Director of Alumni Engagement	93,684	
Director of Clinical Services	77,582	
Director of Communications	73,864	
Director of Engineering	116,337	

* Positions vacant for the entire year up to the date of this report are not included.

Run Date 12/12/2019 Report Name = rpt_Salary Detail Only by Position Page 22 of 42

Position Title	Annual Salary **	
Director of Env. Health and Sa	100,423	
Director of Payroll	98,208	
Director of Philanthropy, SBA	94,705	
Director of Philanthropy, SEHS	88,461	
Director of Philanthropy, SON	87,000	
Director of Prof and Cont Ed	93,086	
Director of Purchasing	94,026	
Director of Regulatory Support	98,208	
Director of Risk Management	87,726	
Director of SECS Advising	78,948	
Director of Social Work	74,802	
Director of Sponsored Programs	91,935	
Director of the Writing Center	83,103	
Director Pre-College Programs	80,844	
Director, Budget & Fin Plng	109,581	
Director, Campus Communication	89,003	
Director, Counseling Center	97,861	
Director, Ctr for Excellence	107,955	
Director, Executive Events	86,623	
Director, Lab Safety and Compl	100,423	
Director, Media Relations	95,700	
Director, Plant Maintenance	109,768	
Director, The Tutoring Center	87,721	
Director, Video Services	72,935	
Director-Off International Ed	66,813	
Dist Prof Chemistry	102,620	
Dist Prof Physics	53,990	
Dist Prof Physics	119,856	
Distinguished Prof Chemistry	117,179	
Distinguished Prof Math Sci	126,747	
Distinguished Prof Mathematics	114,702	
Distinguished Prof of Physics	173,161	
Distinguished Prof Physics	128,649	
Distinguished Prof Psychology	120,000	
Distinguished Prof Sociology	80,754	
eCommerce and Compliance Spec	59,743	
Editorial Content Mgr	56,695	
Educational Technology Spec	53,105	
Elec/Plumbing Mtce Foreman	82,813	
Elec/Plumbing Mtce Foreman	82,187	
Emergency Management Specialst	66,978	
Employment Services Manager	96,379	

* Positions vacant for the entire year up to the date of this report are not included.

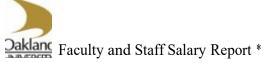
Run Date 12/12/2019 Report Name = rpt_Salary Detail Only by Position Page 23 of 42

Position Title	Annual Salary **	
Energy Manager	98,921	
Engineer	75,515	
Equipment Room Attendant	43,139	
ERL Library Assistant	47,299	
Event Coordinator	46,887	
Event Coordinator	47,113	
Event Coordinator	44,946	
Event Manager	59,743	
Event Manager	66,621	
Event Manager	59,743	
Event Services Spprt Spec	53,851	
Exec Dir CSITS	112,365	
Exec Dir OU Mobilization Zone	132,600	
Exec Director, Global Engagemt	127,688	
Executive Assoc to President	110,986	
Executive Director	103,883	
Executive Legal Secretary	58,117	
Executive Office Assistant	49,698	
Executive Secretary	45,812	
Executive Secretary	62,011	
Executive Secretary	45,812	
Executive Secretary	48,186	
Executive Secretary	46,972	
Executive Secretary	53,138	
Executive Secretary	45,812	
Executive Secretary	52,755	
Executive Secretary	45,812	
Executive Secretary	45,812	
Executive Secretary	45,812	
Experiential Prg Ad/Event Coor	46,919	
Experiential Programs Mgr	44,735	
Facility and Event Director	48,100	
Financial Aid Adviser	48,122	
Financial Aid Adviser	42,772	
Financial Aid Adviser	43,691	
Financial Aid Adviser	42,772	
Financial Aid Adviser	42,772	
Financial Aid Adviser	43,691	
Financial Aid Advisor	43,691	
Financial Aid Coordinator	59,957	
Financial Aid Coordinator	59,831	
Financial Aid Coordinator	57,932	

* Positions vacant for the entire year up to the date of this report are not included.

Report Name = rpt_Salary Detail Only by Position Page 24 of 42

Run Date 12/12/2019



Position Title	Annual Salary **	
Financial Aid Coordinator	59,959	
Financial Aid Coordinator	59,957	
Financial Aid Coordinator	57,932	
Financial Aid Systems Manager	78,948	
Financial Analyst	57,056	
Financial Analyst	56,870	
Financial Associate	53,819	
Financial Systems Analyst	59,891	
Fire Systems Inspection Coord	81,062	
General Foreman	79,457	
Grad Adms/Communications Coord	50,799	
Graduate Edu Info Tech Spc	59,382	
Graduate Recruiter	50,845	
Graduate Tech Commun Coord	59,743	
Graham Health Center Director	100,025	
Grant and Contract Officer	59,957	
Grant and Contract Officer	63,844	
Grants & Contracts Officer	71,833	
Graphic Designer	57,858	
Graphic Designer	38,599	
Groundskeeper III	45,822	
Groundskeeper III	45,822	
Groundskeeper IV	48,235	
Hazardous Waste Specialist	75,296	
Head Baseball Coach	62,368	
Head Coach Cross Cntry/Dir T&F	82,312	
Head Coach Men's Soccer	77,520	
Head Coach Swimming	90,903	
Head Coach Track & Field	48,521	
Head Coach Women's Basketball	155,261	
Head Men's Basketball Coach	307,640	
Head Softball Coach	63,726	
Head Volleyball Coach	74,116	
Head Women's Tennis Coach	50,482	
Health & Wellness Coordinator	48,193	
Helpdesk Asst Mgr&IT Sup Spec	66,813	
Honors Advising Coordinator	57,306	
HRIS Manager	79,708	
Human Resources Assistant	49,387	
Info Tech Specialist	56,183	
Information Security Officer	110,076	
Information Tech. Specialist	60,308	

* Positions vacant for the entire year up to the date of this report are not included.

Run Date 12/12/2019 Report Name = rpt_Salary Detail Only by Position Page 25 of 42

Position Title	Annual Salary **	
Information Technology Analyst	66,621	
Information Technology Special	55,840	
Instructional Graphic Designer	74,503	
Instrumentation Specialist	70,405	
Interactive Media Specialist	48,753	
Interim Assoc Dean	108,000	
Interim Assoc Dean - SMTD	103,172	
Interim Assoc Dean Uni Library	100,000	
Interim CIO	126,628	
Interim Dean Univ Library	135,000	
Interim Dept Chair	13,432	
Interim Dir Enterprise Systems	98,702	
Interim Exe Dir & Dir Infrastr	110,076	
Internal Audit Manager	89,607	
Internship and ACHIEVE Coord	36,763	
Internship and ACHIEVE Coordin	38,499	
Int'l Stu & Scholar Advisor	53,685	
Intl Student & Scholar Adviser	43,700	
IRB Manager	76,165	
IT Project Manager	79,442	
IT Services Coordinator	49,718	
IT Support Specialist I	52,764	
IT Support Specialist II	59,891	
Lab Compliance Specialist	71,833	
Lab Mgr Instrument Shop	80,349	
Lab Research Technician II	57,230	
Lab Stockroom Coordinator	48,711	
Laboratory & Instrument Coord	53,635	
Laboratory Manager	66,752	
Laboratory Manager	73,906	
Laboratory Manager	48,122	
Laboratory Manager	78,350	
Lamp Specialist	41,870	
Lead Data Scientist & Asst Dir	86,843	
Lead Network Architect	91,935	
Lead Systens Engr/IT Architect	92,712	
Learning and Org Devlp Manager	92,732	
Learning Mgmt Programmer	99,928	
Learning Specialist	35,493	
Legal Administrative Secretary	47,548	
Lib Digital Initiatives Asst	45,812	
Library Acquisitions Assistant	45,812	

* Positions vacant for the entire year up to the date of this report are not included.

Run Date 12/12/2019 Report Name = rpt_Salary Detail Only by Position Page 26 of 42

	Salary **	
Library Assistant II	39,580	
Library Assistant II	41,738	
Library Assistant II	41,015	
Library Assistant III	45,812	
Library Elect Resources Asst	48,711	
Library Super Overnight Shft	50,001	
Library Systems Analyst	66,813	
Library Technician II	43,267	
Library Technician II	44,143	
Library Technician II	43,267	
Library Technician III	48,799	
Library Technician III	48,711	
Lieutenant	83,120	
Machine Shop Assistant	57,390	
Mail Clerk	45,365	
Mail Services Coordinator	49,899	
Major Gift Officer, SECS	92,712	
Manager Instrument Shop	71,833	
Manager OU Art Gallery	49,032	
Manager, IT & Media Appl Svcs	65,952	
Marketing & Events Coord	43,348	
Marketing Manager	52,583	
Mastery Level V -Groundskeeper	50,710	
Mastery Level V - Groundskeeper	50,710	
Mastery Level V - Groundskeeper	50,710	
Mastery Level V - Groundskeeper	50,710	
Mastery Level V - Groundskeeper	50,710	
Mastery Level V - Groundskeeper	50,710	
Mastery Level V -Groundskeeper	51,251	
Mastery Level V -Groundskeeper	49,712	
Mastery Level V -Groundskeeper	50,710	
Mastery Level V -Groundskeeper	50,710	
Mastery Level V -Groundskeeper	50,710	
Mastery Level V -Groundskeeper	50,710	
Mastery Level V -Groundskeeper	50,710	
Mastery Level V -Groundskeeper	50,710	
Mastery Level V -Groundskeeper	50,710	
Mastery Level VII - Carpentry	62,338	
Mastery Level VII - Carpentry	62,338	

* Positions vacant for the entire year up to the date of this report are not included.

Run Date 12/12/2019 Report Name = rpt_Salary Detail Only by Position Page 27 of 42

Position Title	Annual Salary **	
Mastery Level VII - Carpentry	62,338	
Mastery Level VII - Carpentry	62,338	
Mastery Level VII - Carpentry	62,338	
Mastery Level VII - Carpentry	62,338	
Mastery Level VII - Carpentry	62,338	
Mastery Level VII - Carpentry	62,338	
Mastery Level VII - Electrical	71,427	
Mastery Level VII - Electrical	71,427	
Mastery Level VII - Electrical	71,427	
Mastery Level VII - Electrical	71,427	
Mastery Level VII - HVAC	71,427	
Mastery Level VII - HVAC	71,427	
Mastery Level VII - HVAC	71,427	
Mastery Level VII - HVAC	71,427	
Mastery Level VII - HVAC	71,427	
Mastery Level VII - HVAC	71,427	
Mastery Level VII - HVAC	71,427	
Mastery Level VII - HVAC	71,427	
Mastery Level VII - HVAC	71,427	
Mastery Level VII - HVAC	71,427	
Mastery Level VII - HVAC	71,427	
Mastery Level VII - HVAC	71,427	
Mastery Level VII - Painter	60,507	
Mastery Level VII - Painter	60,507	
Mastery Level VII - Painter	60,507	
Mastery Level VII - Plumber	68,099	
Mastery Level VII - Plumber	68,099	
Mastery Level VII - Plumber	68,099	
Mastery Level VII - Plumber	68,099	
Mastery Level VII-Heatng Plant	68,099	
Mastery Level VII-Heatng Plant	68,099	
Mastery Level VII-Heatng Plant	68,099	
Mastery Level VII-Heatng Plant	68,099	
Mastery Level VII-Heatng Plant	68,099	
Mastery Level VII-Heatng Plant	68,099	
Media Producer	53,877	
Medical Assistant II	41,297	
Medical Assistant II	41,295	
Medical Assistant II	32,452	
Medical Assistant III	44,208	
Medical Biller and Coder	45,812	
Mgr Business & Special Events	70,424	

* Positions vacant for the entire year up to the date of this report are not included.

Deklarc Daklarc Faculty and Staff Salary Report * Run Date 12/12/2019 Report Name = rpt_Salary Detail Only by Position Page 28 of 42

Position Title	Annual Salary **	
Mgr Information Tech F&A	78,672	
Mgr Lib Assessmnt/Strategic In	80,844	
Mgr Macmb Oper/Std Success/Adv	59,864	
Mgr of Custodial & Grounds	79,528	
Mgr of Operations, Macomb	59,743	
Mgr of Support Services	70,779	
Mgr, Gift Acctg & Restrctd Fnd	67,046	
Mgr, Library Technology Srvcs	83,598	
Mgr,Circulation Srvcs/Resource	66,813	
Mgr,Classroom Support Helpdesk	59,957	
Multimedia Producer	66,813	
Network Engineer I	60,269	
Network Engineer I	60,269	
Network Engineer I	60,269	
Nurse Practitioner	41,400	
Nurse Practitioner	42,432	
Nurse Practitioner	63,739	
Occ. Safety & Health Spec.	65,664	
Office Assistant I	41,015	
Office Assistant I	41,015	
Office Assistant I	39,143	
Office Assistant I	41,015	
Office Assistant I	20,508	
Office Assistant I	39,580	
Office Assistant I	42,002	
Office Assistant II	43,267	
Office Assistant II	43,267	
Office Assistant II	43,631	
Office Assistant II	33,271	
Office Assistant II	43,267	
Office Assistant II	46,126	
Office Assistant II	44,805	
Office Assistant II	44,122	
Office Assistant II	44,103	
Office Assistant II	43,267	
Office Assistant II	44,363	

* Positions vacant for the entire year up to the date of this report are not included.



Run Date 12/12/2019 Report Name = rpt_Salary Detail Only by Position Page 29 of 42

Position Title	Annual Salary **
Office Assistant II	44,363
Office Assistant II	43,267
Office Assistant II	44,143
Office Assistant II	43,267
Office Assistant II	43,267
Office Assistant II	43,922
Office Assistant II	43,267
Office Assistant II	34,613
Office Assistant II	43,267
Office Assistant II	34,612
Office Assistant II	43,267
Office Assistant II	43,267
Office Assistant II	41,758
Office Assistant II	43,267
Office Assistant II	33,439
Office Assistant III	45,812
Office Assistant III	45,812
Office Assistant III	47,224
Office Assistant III	46,580
Office Assistant III	45,812
Office Assistant III	46,581
Office Assistant III	45,812
Office Assistant III	49,308
Office Assistant III	45,812

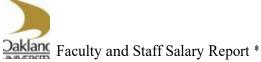
* Positions vacant for the entire year up to the date of this report are not included.



Run Date 12/12/2019 Report Name = rpt_Salary Detail Only by Position Page 30 of 42

Position Title	Annual Salary **	
Office Assistant III	45,812	
Office Assistant III	43,718	
Office Assistant III	45,812	
Office Assistant III	48,656	
Office Assistant III	48,420	
Office Assistant III	53,427	
Office Assistant III	46,684	
Office Assistant III	46,970	
Office Assistant III	46,589	
Office Assistant III	46,581	
Office Assistant III	45,812	
Office Assistant III	46,580	
Office Assistant III	46,581	
Office Assistant III	46,581	
Office Assistant III	45,813	
Office Assistant III	45,812	
Office Assistant III	46,328	
Office Assistant III	45,812	
Office Assistant III	45,812	
Office Assistant III	44,208	
Office Assistant III	45,812	
Office Assistant III	49,065	
Office Assistant III	45,812	
Office Assistant III	45,812	
Office Assistant III	46,130	
Office Assistant III	46,737	
Office Assistant III	45,812	
Office Assistant III	46,118	
Office Assistant III	45,812	
Office Assistant III	46,502	
Office Assistant III	45,812	

* Positions vacant for the entire year up to the date of this report are not included.



Run Date 12/12/2019 Report Name = rpt_Salary Detail Only by Position Page 31 of 42

Position Title	Annual Salary **	
Office Assistant III	45,812	
Office Assistant III	34,358	
Office Assistant III	45,812	
Office Assistant III	48,656	
Office Assistant III	44,208	
Office Assistant III	45,812	
Office Assistant III	44,208	
Office Assistant III	43,718	
Office Assistant III	44,208	
Office Assistant III	43,718	
Online Media Specialist	47,951	
Online Program & Marketing Mgr	59,376	
Operations Analyst	73,260	
Operations Coordinator- ERI	52,223	
OU INC Mgr, Client Strategist	69,809	
Payroll and Budget Specialist	47,331	
Payroll Supervisor	67,046	
Pcard Coordinator	48,711	
Philanthropy Comp/Budget Mgr	59,957	
Phonathon Manager	60,660	
Photo/Media Lab Technician	55,858	
Police Dispatcher	44,034	

* Positions vacant for the entire year up to the date of this report are not included.

Run Date 12/12/2019 Report Name = rpt_Salary Detail Only by Position Page 32 of 42

Position Title	Annual Salary **	
Police Dispatcher	49,587	
Police Dispatcher	49,587	
Police Dispatcher	49,587	
Police Info Tech Specialist	51,013	
Police Info Tech Specialist	53,877	
Police Officer	69,430	
Police Officer	59,675	
Police Officer	66,123	
Police Officer	51,667	
Police Officer	43,722	
Police Officer	43,722	
Postdoctoral Fellow	53,633	
Postdoctoral Fellow	53,430	
President	483,171	
Production & Facilities Manager	59,864	
Production Coordinator	53,875	
Prof Accounting	171,060	
Prof Accounting	164,710	
Prof Accounting	159,353	
Prof Anthropology	110,530	
Prof Anthropology	92,476	
Prof Art	89,949	
Prof Art History	97,733	
Prof Biological Science	106,509	
Prof Biological Science	90,795	
Prof Biological Science	91,305	
Prof Biomed Diagnostic Sci	112,946	
Prof Biomedical Sciences	100,549	
Prof Chemistry	105,511	
Prof Chemistry	94,585	
Prof Chemistry	91,928	
Prof Chemistry	91,550	
Prof Communication	71,211	
Prof Communication	89,376	

* Positions vacant for the entire year up to the date of this report are not included.

Run Date 12/12/2019 Report Name = rpt_Salary Detail Only by Position Page 33 of 42

Staff Salary Report *		
Position Title	Annual Salary **	
Prof Economics	118,284	
Prof Economics	123,255	
Prof Economics	133,913	
Prof Economics	160,567	
Prof Economics	121,445	
Prof Economics and Management	95,883	
Prof Education	94,081	
Prof Education	62,325	
Prof Education	105,315	
Prof Education	91,636	
Prof Education	91,905	
Prof Education	91,458	
Prof Education	88,284	
Prof Education	102,982	
Prof Education	90,550	
Prof Education	129,323	
Prof Engineering	116,471	
Prof Engineering	119,857	
Prof Engineering	115,638	
Prof Engineering	153,472	
Prof Engineering	144,946	
Prof Engineering	158,512	
Prof Engineering	119,321	
Prof Engineering	121,094	
Prof Engineering	154,944	
Prof Engineering	86,977	
Prof Engineering	170,794	
Prof Engineering	124,508	
Prof Engineering	123,519	
Prof Engineering	143,977	
Prof Engineering	142,171	
Prof Engineering	133,452	
Prof Engineering	123,577	
Prof Engineering	145,450	
Prof Engineering	122,252	
Prof Engineering	117,464	
Prof Engineering	116,516	
Prof Engineering	136,420	
Prof Engineering	147,009	
Prof Engineering	112,403	
Prof English	91,366	
Prof English	85,027	

* Positions vacant for the entire year up to the date of this report are not included.

Run Date 12/12/2019 Report Name = rpt_Salary Detail Only by Position Page 34 of 42

Position Title	Annual Salary **	
Prof English	87,077	
Prof English	90,385	
Prof Finance	163,379	
Prof French	86,822	
Prof History	85,686	
Prof Linguistics	89,119	
Prof Management	132,710	
Prof Management	154,095	
Prof Management Info Sys	82,010	
Prof Management Info Sys	174,240	
Prof Marketing	135,455	
Prof Marketing	147,645	
Prof Math Science	92,907	
Prof Mathematical Sci	121,560	
Prof Mathematical Scienc	93,963	
Prof Mathematical Scienc	109,176	
Prof Mathematical Science	118,008	
Prof Mathematical Sciences	125,187	
Prof Mathematical Sciences	59,986	
Prof Mathematical Sciences	121,223	
Prof Mathematical Sciences	112,925	
Prof Mathematics	100,289	
Prof Mech Engineering	138,757	
Prof Mech Engr	120,183	
Prof Mgt Info Sys	137,036	
Prof Mgt Info sys	138,569	
Prof Mgt Info Sys	164,529	
Prof MIS	93,277	
Prof Music	84,141	
Prof Music	83,108	
Prof Music	105,729	
Prof Nursing	101,661	
Prof of Communication	88,005	
Prof of Engineering	117,864	
Prof Philosophy	93,290	
Prof Phys Therapy	91,375	
Prof Physics	106,845	
Prof Physics	114,033	
Prof Physics	94,622	
Prof Political Science	107,584	
Prof Political Science	94,289	
Prof Political Science	86,543	

* Positions vacant for the entire year up to the date of this report are not included.

Run Date 12/12/2019 Report Name = rpt_Salary Detail Only by Position Page 35 of 42

Position Tit	e	Annual Salary **	
Prof Politica		95,472	
Prof Psycho		89,565	
Prof Psycho		89,565	
Prof Psycho		109.246	
Prof Rhetori		83,849	
Prof Sociolo		108,362	
Prof Sociolo		93,956	
Prof Statisti		99,021	
Prof Statisti		97,054	
Prof Theatre		94,505	
Prof Univers		94,388	
Prof Univers		84,403	
	d/Therap. Science	90,657	
	dv Manufactring	122,145	
Professor A	-	87,102	
Professor E	-	120,958	
	anag./Marketing	136,310	
Professor M		83,932	
Professor of	-	83,932 84,797	
Professor of		87,308	
Professor of		145,058	
Professor of		82,874	
Professor of		80,018	
Professor of		104,357	
	Political Science	83,767	
	Quant. Methods	141,987	
Professor P	-	89,605	
Program Co		48,193	
Program Co		52,789	
Program Co		43,065	
Program Co		47,329	
Programme		60,450	
-	rd/Syst Integrator	103,870	
Project Eng		74,503	
Psychologis		63,290	
Psychologis		59,743	
Psychologis		63,768	
	t-Dir of Training	80,349	
	nation Assistant	48,275	
	nation Specialist	53,877	
	wed Professorship	102,397	

* Positions vacant for the entire year up to the date of this report are not included.

Run Date 12/12/2019 Report Name = rpt_Salary Detail Only by Position Page 36 of 42

Position Title	Annual Salary **	
Registrar Office Coordinator	48,711	
Registrar Office Coordinator	51,044	
Registrar Office Coordinator	48,711	
Registrar Office Coordinator	51,088	
Regulatory Compliance Spec	37,384	
Res Asst Elc & Light Microscpy	56,520	
Reseach Dvlpmt Officer-Engr	102,150	
Research Analyst	44,000	
Research Analyst	44,946	
Research Assoc Social Science	71,833	
Research Associate	36,720	
Research Dvlpmt Officr-Science	92,939	
Research Information Clerk II	49,939	
Research Support Coordinator	60,007	
Retention Coordinator	42,850	
Retention Coordinator	48,122	
Retention Coordinator	48,277	
Retention Coordinator	43,691	
Risk Management Analyst	61,798	
Secretary I	37,157	
Secretary I	39,898	
Secretary I	31,110	
Secretary I	28,455	
Secretary II	23,420	
Secretary II	29,275	
Secretary II	39,033	
SECS Budget Manager	88,511	
SECS IT Manager	66,813	
Security Engineer	74,543	
SEHS Counseling Center Coord	52,634	
Senior Academic Adviser	53,687	
Senior Academic Adviser	53,687	
Senior Academic Adviser	64,548	
Senior Academic Adviser	54,312	
Senior Academic Adviser	55,754	
Senior Academic Adviser	54,313	
Senior Academic Adviser	56,664	
Senior Academic Adviser	53,877	

* Positions vacant for the entire year up to the date of this report are not included.

Run Date 12/12/2019 Report Name = rpt_Salary Detail Only by Position Page 37 of 42

Position Title	Annual Salary **	
Senior Academic Adviser	54,313	
Senior Academic Adviser	64,548	
Senior Accountant	58,572	
Senior Accountant	61,112	
Senior Articulation Coord	64,888	
Senior Assoc Registrar	85,438	
Senior Associate Provost	175,000	
Senior Bldg Infrastructure Eng	90,000	
Senior Business Manager	67,420	
Senior Coord, Athletic Comm	50,534	
Senior Database Analyst	97,861	
Senior Database Analyst	85,932	
Senior Developer Analyst	74,500	
Senior Developer Analyst	74,500	
Senior Dir Career Services	103,376	
Senior Dir, Student Affrs Tech	95,649	
Senior Director, CSA	94,087	
Senior Director, Office of CMI	95,879	
Senior Employment Specialist	64,493	
Senior Engineer	93,144	
Senior Executive Secretary	52,097	
Senior Financial Analyst	70,531	
Senior Identity Systems Eng	92,650	
Senior Internal Auditor	74,503	
Senior Network Engineer	74,000	
Senior Project Manager	93,637	
Senior Project Manager	56,074	
Senior Project Manager	93,637	
Senior Project Manager	93,637	
Senior Project Manager	93,637	
Senior Recruitment Adviser	54,371	
Senior Recruitment Adviser	53,687	
Senior Recruitment Adviser	53,687	
Senior Recruitment Adviser	52,500	
Senior Recruitment Adviser	54,371	
Senior Recruitment Adviser	52,500	
Senior Recruitment Adviser	53,687	
Senior Systems & Data Analyst	82,608	
Senior Systems & Data Analyst	74,802	
Senior Systems Analyst	99,928	
Senior Treasury Analyst	62,328	
Sergeant	73,325	

* Positions vacant for the entire year up to the date of this report are not included.

Run Date 12/12/2019 Report Name = rpt_Salary Detail Only by Position Page 38 of 42

Position Title	Annual Salary **	
Sergeant	73,325	
Sergeant	73,325	
Sergeant	73,325	
Shelver	23,114	
Skilled Trads V - Exp. Mach	41,284	
SMTD Recruitment/Outreach Mgr	50,000	
Social Media Coordinator	48,000	
SON Events Coordinator	36,000	
SON Events Coordinator	48,122	
Sound Tech/Technology Coord	57,858	
Sp. Instructor Bio Science	63,000	
Sp. Instructor Bio Science	63,000	
Sp. Instructor Clin/Diagnostic	65,000	
Sp. Instructor Engineering	68,000	
Sp. Instructor Human Move. Sci	66,000	
Spec Instr Accounting	87,500	
Spec Instr Accounting	86,444	
Spec Instr Accounting	96,362	
Spec Instr Biological Science	65,368	
Spec Instr Biological Sciences	70,334	
Spec Instr Biological Sciences	81,916	
Spec Instr Chemistry	59,805	
Spec Instr Communication	62,500	
Spec Instr Education	61,890	
Spec Instr Education	63,947	
Spec Instr Engineering	67,600	
Spec Instr Engineering	71,381	
Spec Instr English	55,314	
Spec Instr Finance	93,252	
Spec Instr French	61,263	
Spec Instr Linguistics	55,548	
Spec Instr MIS	81,718	
Spec Instr Nursing	77,630	
Spec Instr Nursing	79,563	
Spec Instr Nursing	82,140	
Spec Instr Nursing	79,942	
Spec Instr Nursing	80,990	
Spec Instr OSH	44,198	
Spec Instr Philosophy	50,500	
Spec Instr Phys Therapy	64,224	
Spec Instr Political Science	59,954	
Spec Instr Rhetoric	66,148	

* Positions vacant for the entire year up to the date of this report are not included.

Run Date 12/12/2019 Report Name = rpt_Salary Detail Only by Position Page 39 of 42

Position Title	Annual Salary **
Spec Instr Rhetoric	54,624
Spec Instr Spanish	29,727
Spec Instr TDES	34,666
Spec Instructor Education	64,766
Spec. Instr. Radiologic Tech	65,000
Special Inst. Mechanical Eng	72,000
Special Instr in Sociology	55,006
Special Instructor	73,584
Special Instructor Education	60,000
Special Instructor Engineering	71,469
Special Instructor in CAD/CAM	81,849
Special Instructor Social Work	58,000
Special Instructor-CSE	73,613
Sr Benefits & Comp Analyst	80,349
Sr Benefits & Comp Analyst	74,503
Sr Developer Analyst	87,726
Sr Dir for First Year Success	101,240
Sr Dir of Philanthropy, CAS	119,393
Sr Fin Aid Outreach Adviser	63,783
Sr Financial Aid Outreach Advr	60,384
Sr Systems & Data Analyst	71,000
Sr. Assoc. Dir of Admissions	81,502
Sr. Developer Analyst	83,104
Sr. Director of Engagement	112,012
Sr. Director of Planned Giving	120,380
Sr. Financial Aid Officer	52,634
Sr. Financial Analyst	60,263
Sr. Linux Systems Engineer	88,511
Sr. VP for Acad. Aff. & Prov.	340,128
Sr. Web Dev./Univ. Webmaster	60,670
Sr. Windows Systems Engineer	88,511
State Relations Director	97,087
Stewardship Officer	39,125
Storage Engineer	76,613
Structural Maint Foreman	76,076
Sup Bldg & Automated Control	83,598
Supervisor Building Maintenanc	52,084
Supervisor Building Maintenanc	52,084
Supervisor Building Maintenanc	49,216
Supervisor Grounds Maintenance	64,961
Sys, Data & Int Controls Coord	89,607
System Administrator	60,000

* Positions vacant for the entire year up to the date of this report are not included.

Run Date 12/12/2019 Report Name = rpt_Salary Detail Only by Position Page 40 of 42

Position Title	Annual Salary **	
System Administrator	60,000	
Systems & Data Analyst	58,572	
Systems & Data Analyst, Macomb	59,891	
Systems Administrator	77,692	
Systems Administrator	48,122	
Systems Engineer	88,018	
Tax Manager	70,531	
Tax Manager	71,500	
Tech Support Service Event Mgr	81,062	
Technical Dir/Sound Designer	58,596	
Technical Support Coordinator	78,948	
Technical Support Specialist	45,562	
Technical Support Specialist	59,647	
Thesis and Dissertation Coor	31,846	
Training Coordinator	48,711	
Transfer Articulation Coord	59,957	
Transfer Articulation Spec	54,312	
Transfer Articulation Special	53,766	
Transfer Articulation Special	56,327	
Transfer Student Adviser	56,870	
U Grad. Admissions Visit Coord	59,743	
Undergrad Curriculum Serv. Mgr	80,349	
UndergradRecruitmtGrphcsSpecli	56,664	
Unit Marketing Coordinator	53,877	
Unit Mrkg & Enrollment Coord	55,161	
University Services Clerk	45,365	
University Services Clerk	45,365	
University Services Clerk III	47,715	
University Services Mover	30,306	
Veterans Certification Coord	48,711	
Video Production Coord&Produce	59,743	
Virtual Faculty Developer	47,912	
Virtualization Engineer	86,775	
Vis Asst Prof Art History	50,000	
Vis Asst Prof Biology	53,456	
Vis Asst Prof Chemistry	54,985	
Vis Asst Prof Education	61,722	
Vis Asst Prof Education	61,579	
Vis Asst Prof Engineering	72,000	
Vis Asst Prof Engineering	72,360	
Vis Asst Prof German	55,684	
Vis Asst Prof Graphic Design	53,576	

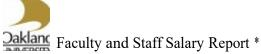
* Positions vacant for the entire year up to the date of this report are not included.

Run Date 12/12/2019 Report Name = rpt_Salary Detail Only by Position Page 41 of 42

Position Title	Annual Salary **	
Vis Asst Prof Health Sciences	52,443	
Vis Asst Prof Japanese	51,000	
Vis Asst Prof Marketing	87,635	
Vis Asst Prof Mathematics	55,000	
Vis Asst Prof Music	51,515	
Vis Asst Prof of Engineering	72,367	
Vis Asst Prof of Graphic Dsign	53,508	
Vis Asst Prof of Mathematics	55,000	
Vis Asst Prof Philosophy	49,392	
Vis Asst Prof Psychology	53,596	
Vis Asst Prof Sociology	53,313	
Vis Asst Prof Spanish	53,382	
Vis Asst Prof Theatre	51,515	
Vis Faculty-Engr/Comp Sci	72,000	
Vis Instr in Nursing	61,500	
Vis Instr Nursing	63,079	
Vis Instr Physical Therapy	56,405	
Vis Instr Social Work	56,000	
Vis Prof Engineering	72,403	
Vis Prof Engineering	72,000	
Vis Prof. Computer Science	72,000	
Vis. Special Ins. Marketing	85,000	
Visit Asst Prof Mathematics	55,000	
Visiting Asst Prof of Theatre	51,515	
Visiting Asst Prof of Theatre	50,000	
Visiting Asst. Prof Psychology	52,000	
Visiting Instructor Clin/Diagn	52,000	
Visiting Instructor Education	58,394	
Visiting Instructor Nursing	60,000	
Visiting Sp. Instructor Manag.	85,000	
Vist. Asst Prof Mathematics	55,000	
Vist. Asst Prof. Cinema Stud.	50,000	
Vist. Asst. Prof French	52,000	
Vist. Asst. Prof. Chemistry	52,000	
Vist. Asst. Prof. Computer/Eng	72,000	
Vist. Asst. Prof. Journalism	51,000	
Vist. Asst. Prof. Linguistics	50,000	
Vist. Asst. Professor of Music	50,000	
VP Finance & Administration	237,053	
VP for Comm & Marketing	194,651	
VP Gen Coun & Sec to Board,	223,318	

* Positions vacant for the entire year up to the date of this report are not included.

Run Date 12/12/2019 Report Name = rpt_Salary Detail Only by Position Page 42 of 42



Position Title	Annual Salary **	
VP Stu Aff&Chief Diversity Ofc	247,612	
VP University Advancement	211,961	
Web Compliance Coordinator	59,647	
Web Director	66,813	
Women's Head Golf Coach	54,000	
Women's Soccer Coach	72,935	
Workshop Director	24,589	
Writing Center Manager	52,018	
Youth Protection/Clery CP Coor	48,122	

* Positions vacant for the entire year up to the date of this report are not included.

^{**} Annual Salary represents base pay for faculty (including faculty chair pay) and staff who hold permanent positions, funded wholly or partially in the general fund.